


Important Note

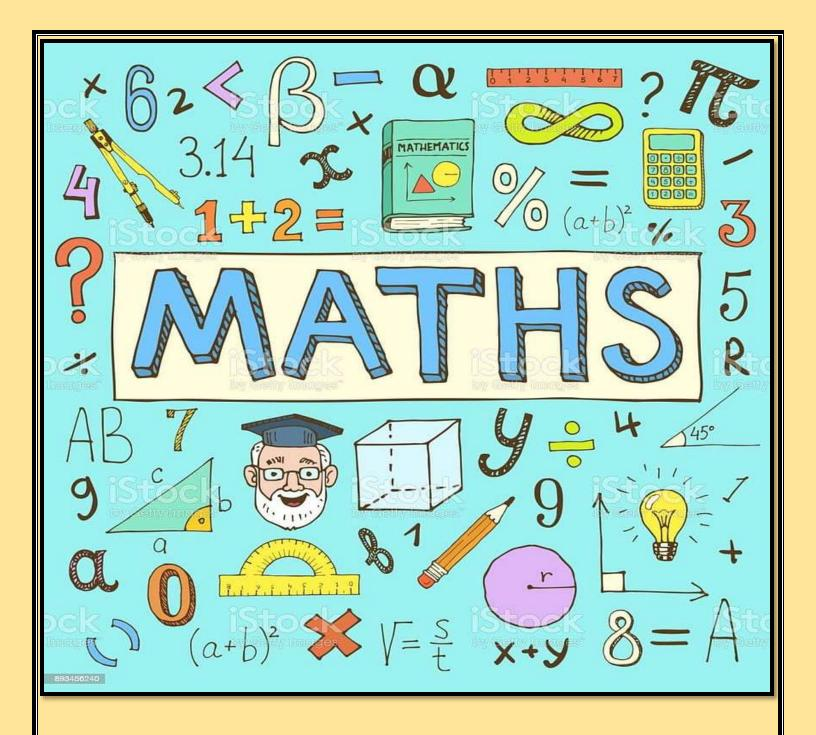
- # Winter Vacation commences w.e.f <u>25.12.2023</u> (Monday) and school will reopen on <u>05.01.2024</u> (Friday).
- # Homework should be done neatly and in a proper way & it will be considered for Internal Assessment.
- # Kindly pay the fee (Jan-March, 2024) by 10.01.2024.





- 1. Observe the picture carefully and write 8 lines in your English notebook.
- 2. Read the Extended Reading book.
 - **L-The Thirsty Crow**
 - L- The Three Billy

Find any five Nouns, Verbs, Adjectives from both the stories and frame meaningful sentences of these words, in your English notebook.



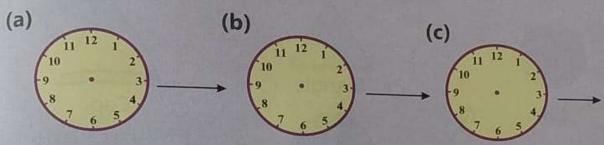
You can take print outs and paste them in Maths Notebook.



Read the story. Draw hands on the clock to show the time it

- 1. The show opens at 10 o' clock.
- 2. After 1 hour, the clown came.
- 3. After half an hour, the ring master came with lions.
- 4. After half an hour, magic tricks were shown.
- 5. After 1 hour, the show ended.

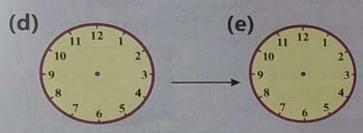




Show opens

Clown came after 1 hour

Lions (after half an hour)



Magic tricks (after half an hour)





- (i) At what time, did the show end?
- (ii) What was the total duration of the show?
- (iii) If the next show will start after 2 hours, at what time will it start?

Use the scale to measure the lengths of the following objects. a) My tiffin box is _____ cm long. b) My neighbour's crayon is ____ cm long. c) The duster in the class is ____ cm long. d) My friend's notebook is ____ cm long. 2. Can you think of four objects we could measure in metres? Ь) d) _____ 3. Can you think of four objects we could measure in centimetres? b) d) 4. Convert into metres. a) 300 cm = ____ m b) 500 cm = ____ m c) 900 cm = ____ m d) 100 cm = ____ m e) 400 cm = ____ m f) 700 cm = ____ m 5. Convert into centimetres. b) 8 m = ____ cm a) 6 m = ____ cm d) 2 m = ____ cm c) 1 m = ____ cm f) 3 m = ____ cm e) 7 m = ____ cm



Take print out or do it in EVS note book.


Make a diary with the blank pages of your old notebook. Write birthdays, anniversaries and other important days of your family members in it. Here are the steps to send a letter, but in a jumbled order. Number the sentences to get the correct order: Write the address of the person you are sending the letter/card to on the envelope. The postman will collect and deliver the letter. Put a stamp on the right hand top corner. Put it in an envelope and seal it. Walk to the nearest post box and post it. Don't forget the pin code. Write a letter or a card.



Do you enjoy all seasons where you live? In which months do they come? Write down the names of the months against each season.

| 1. Summer: | |
|------------|---|
| | A SULFALISHING TO THE PROPERTY OF THE PARTY |

- 2. Monsoon:
- 3. Autumn:
- 4. Winter:
- 5. Spring:



Do page no. 86, 87, 88, 89, 92 in book.