

# **Important Note**

- Homework should be done neatly and in a proper way.
- ★ The best holidays homework submitted on the first day after summer vacation will be rewarded.
- ➡ Kindly pay the fee (July-September 2025) by 10.07.2025.

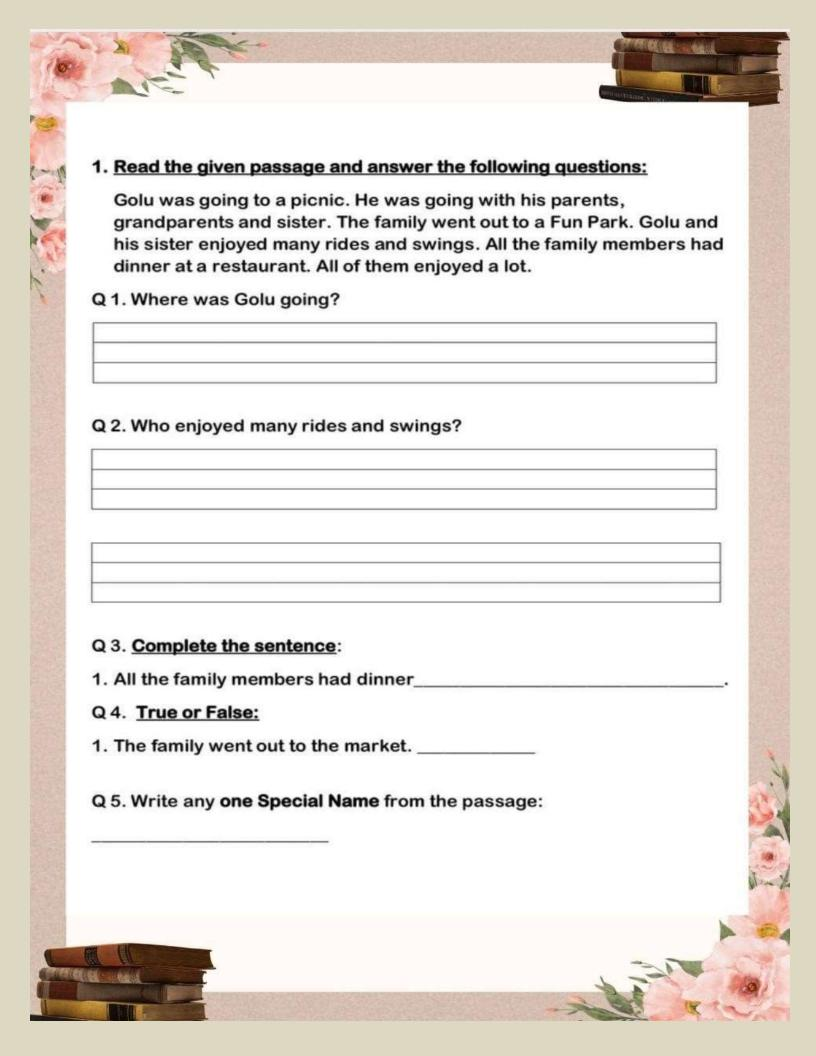
# **ENGLISH**

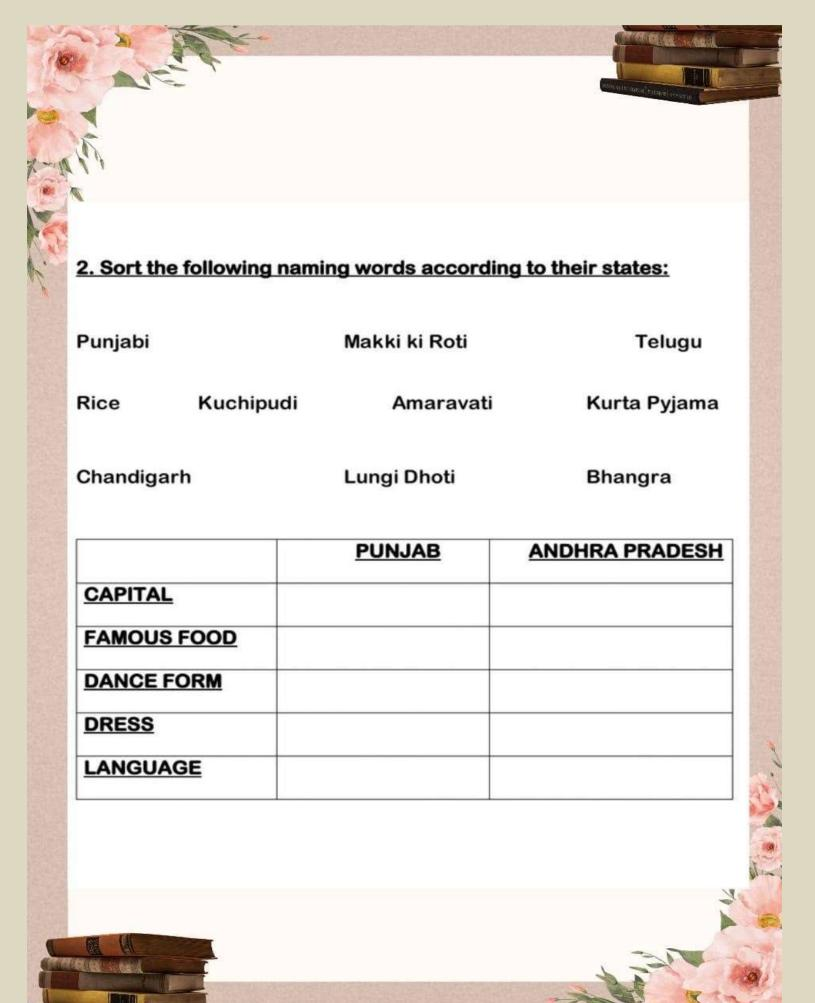
# Do Holidays Homework in English Notebook

- Read Extended Reading Book - Surprise Gifts (pg. 1 -9).
- 2. Solve the Question paper of English of P.T.1 in notebook.
- 3. Do the given worksheets

### Note:

You can take the printouts of the worksheets and paste it in the notebook.







Circle a/an in the sentences given below. One has been done for you.

1.) There is (a)/an market near my house.



2. A/An girl is standing under the tree.



A/An elephant has a long trunk.



4.) There is a/an chair in the room.



5. Nina ate a/an egg for breakfast.



#### WHO AM I ? I

- 1. I teach students. I am a \_\_\_\_\_
- I grow crops. I am a \_\_\_\_\_\_.
- 3. I mend shoes. I am a \_\_\_\_\_.
- 4. I drive a bus. I am a \_\_\_\_\_.
- 5. I look after my family. I am a \_\_\_\_\_

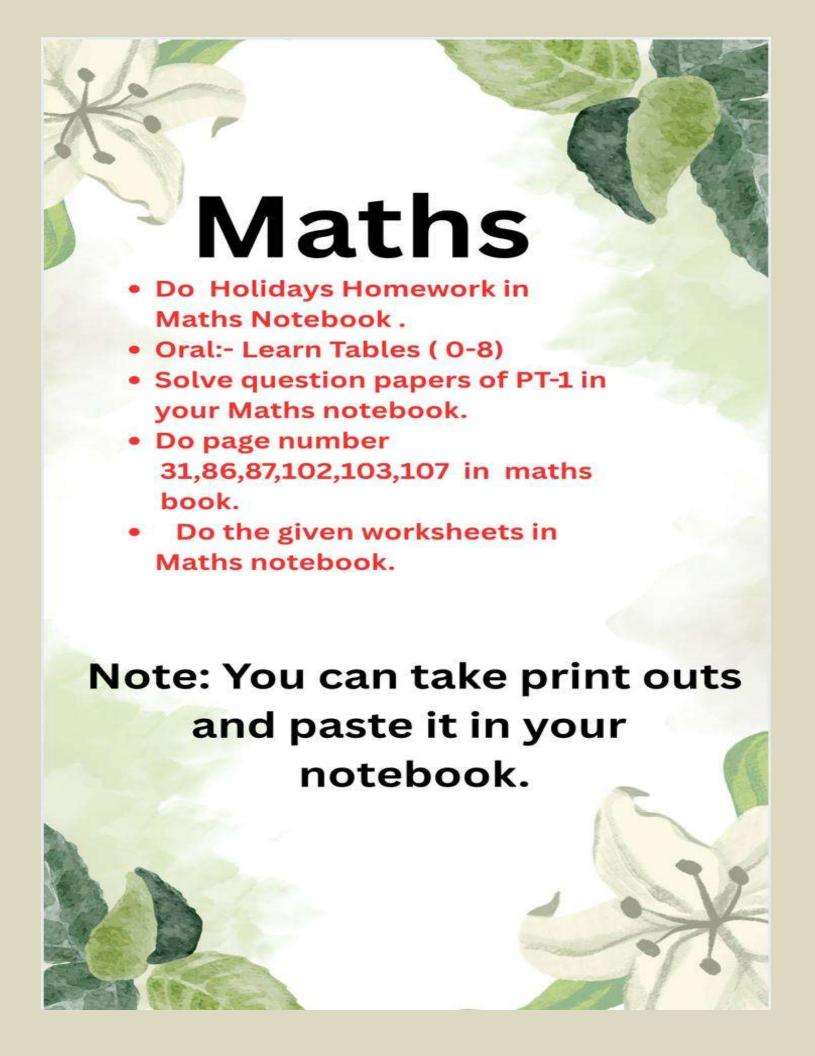




Subject: EVS

Note:

- 1.Do this work in your EVS notebook.
- 2. Do reading practice daily.
- 3. Solve PT-1 Question paper in your EVS notebook.
- 1. Make a family tree by pasting pictures of your family members on it.
- 2.Paste the pictures of any five helpers around you and write about the work they do .
- 3. Write the name of the festivals you celebrate with your family members in your state and also write the name of the festivals your friend celebrates with his / her family members in Andhra Pradesh.
- 4. Write any five food items which you like and also write where do you get them from.



You recently visited Andhra Pradesh with your family and you really liked Telugu language. Write in your language and in Telugu language what would you call your family members and also write age in numbers and words of your family members.


Family Member	What wou	_	Age(in Years)		
	At your home	In Telugu	In Figures	In Words	
Father					
Mother					
Sister					
Brother					



Read the clues and write the correct answers in the puzzle. You may use the help box.

			1			- Change	Sales S			Help box
	2		-		1					Zero
	890	STO G		E	1					One
		3								Two
		4			1	Blom				Three
			5							Four
18	18			H	BA		150	1		Five
6		9   (	7		19	3			10	Six
				7						Seven
					0			<b>=</b> [		
					8	17	- X			Eight
				1	8	76			19	Eight Nine
				d	8	2%		2	9	Nine
CLUES				6	8/	76			1	2577505
	even, _	) )(		0	3)					Nine
. Six, Se		e thar	n eigh	t and		han ter			2	Nine Ten
Six, Se	even, _ per mor			t and		han ter				Nine Ten
Six, Se Numb	er mor	after t	hree	t and		han ter				Nine Ten
Six, Se Numb Numb Seven	er mor er just	after t	three ve	t and		han ter				Nine Ten
Six, Se Numb Numb Seven Numb	per mor per just per just	after t , Fiv after s	three ve six		less th					Nine Ten
. Numb . Seven . Numb . Numb	per mor per just per just	after t Five after s than f	three ve six four a		less th					Nine Ten

Colour the butterfly made up of circles, triangles, and squares.




Draw a caterpillar with the help of a one rupee coin and colour it.

da With the fourth sheet of paper, show the students have to fold, and and it to make a dome (D) and a main't all an an alliest new as a state of paper, show the students how to folder to forest statice and of the neutraly, ask the students how there things are med the our everyday life.

Let's make a pattern with ladyfinger printing in the space given below:

Cut a lady finger.

Dip it in water colour and make interesting patterns. One has been given below:




# To make patterns using fingerprints or thumbprints

Things We Need: A white sheet of paper, water colours and colour dish

## How To Do:

- Take colours in the colour dish and add water to them. Make sure the
  colours are not watery.
- 2. Dip any one finger in the colour and take it out.
- 3. Press the finger firmly on the paper.
- 4. Repeat steps 2 and 3 with different colours to make beautiful patterns.



#### Does it Roll or Slide

Identify and tick the correct option for each object



a. Roll

b. Slide

c. Roll & Slide



a. Roll

b. Slide

c. Roll & Slide



a. Roll

b. Slide


c. Roll & Slide



a. Roll

b. Slide

c. Roll & Slide



a. Roll

b. Slide

c. Roll & Slide



a. Roll

b. Slide

c. Roll & Slide



a. Roll

b. Slide

c. Roll & Slide



a. Roll

b. Slide

c. Roll & Slide



a. Roll

b. Slide

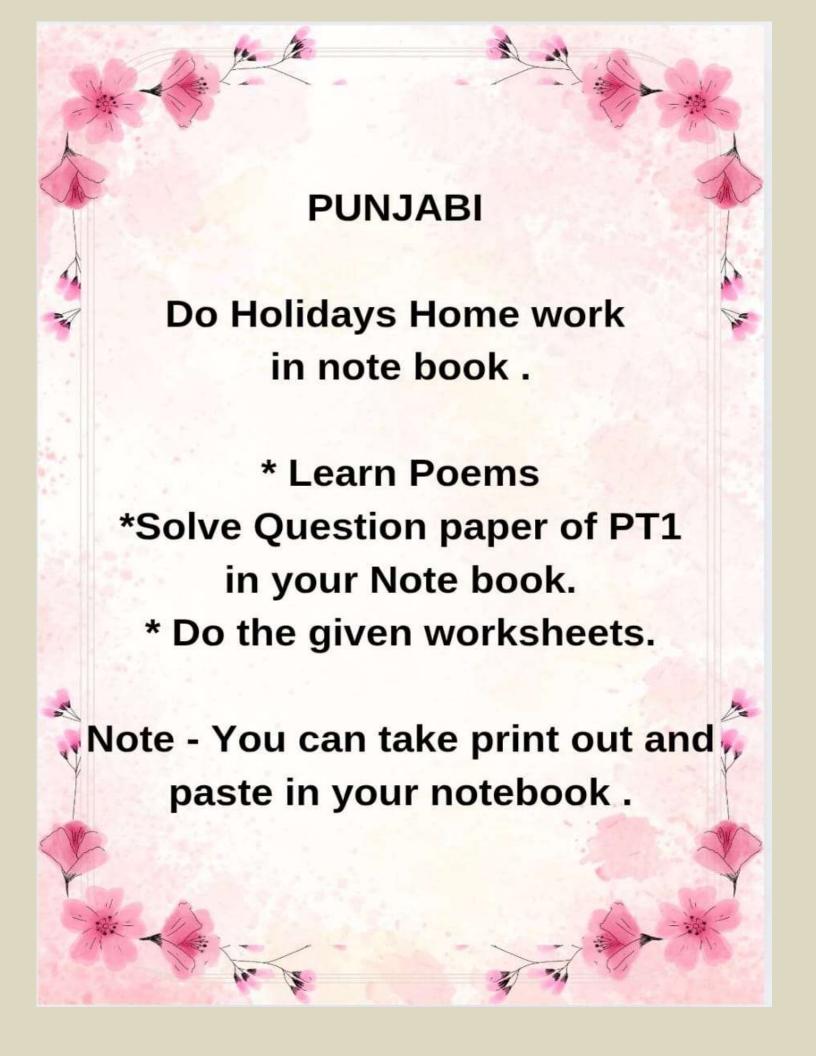
c. Roll & Slide



a. Roll

b. Slide

c. Roll & Slide



What comes before / after / between:

1\_\_\_\_ੂ ਬ ੲ \_\_\_\_ 1 ੳ \_\_\_\_\_ੲ

2\_\_\_ੂਝ 9ਝ\_\_\_ 2 ਸ\_\_\_\_\_ਕ

3\_\_\_\_ਖ 10 ਅ \_\_\_\_ 3 ਛ \_\_\_\_ ਝ

4\_\_\_\_ਘ 11 ਸ \_\_\_\_ 4 ਖ \_\_\_\_\_ਘ

5\_\_\_\_ ਫ਼ 12 ਘ \_\_\_ 5 ਠ \_\_\_\_ ਢ

6\_\_\_\_\_ੲ 13 ਠ \_\_\_\_\_

7\_\_\_\_ਢ 14 ਚ \_\_\_\_

ੳ \_\_\_ ੲ \_\_ ਹ
\_\_ ਖ \_\_ ਘ \_\_
ਚ \_\_ ਜ \_\_ ਞ

#### Circle the odd one out:

1 ਚ ਛ ਜ ਝ ਗ 2 ੳ ਅ ਟ ਸ ਹ 3 ਟ ਠ ਡ ਘ ਣ 4 ਕ ਖ ਗ ਘ ਜ

Draw and colour picture of th	ne following letters
ਕ	8
ਸ	<b>M</b>
ਚ	ਜ

## **Allotment of Charts**

Subject	R.No.	Topic
English	1, 2	Poem- A farm pg-75 of Mridang book
	3,4	Poem-Pitter Patter, RainPg. no. 113 of Mridang book
	5,6	This ,That ,These, Those
	7,8	In , On, Under, Near
Maths	9, 10	Shapes
	11, 12	Ordinal Numbers (1-10)
	13, 14	Table of 8 & 9
	15, 16	Ascending/Descending Order in pictorial form
Evs	17, 18	Neighbourhood places
	19, 20	Plants around us
	21, 22	Means of transport
	23, 24	Sense Organs
Punjabi	25, 26	Varanmala Full ( ੳ-ਲ੍ਹ)
	27, 28	Poem ਚੀਜੀ ਵਾਲੇ ਅੰਕਲ
	29, 30	Poem ਚਾਬੀ ਵਾਲੀ ਕਾਰ
G.K.	31, 32	National Symbols
	33, 34	Musical Instruments
	35, 36	Indian Monuments
Sports	37, 38	Major games / Minor games
	39, 40	Types of balls

#### **Instructions:-Prepare Chart according to your Roll number**

- 1. Use a thick full white chart.
- 2. Use chart vertically.
- 3. Write headings with pencils.
- 4. Don't colour the borders.
- 5. Use thick black marker for written material.
- 6. Size of the letters should be 3cm.
- 7. Topics of chart are given according to the Roll numbers.

**Format for charts** 10 cm 3cm 3cm